

ITEM NO.: 2320F-1 Full Headboard

2320-1 Queen Headboard

2320F-3 Full Footboard with Rails & Slats 2320-3 Queen Footboard with Rails & Slats



Thank you for purchasing this product. Please take time to read and follow the instructions below. Check that you have all parts and hardware before assembly. Parts apparently missing are often found in the packing materials. If you do not have all the parts listed, have your dealer contact us and they be sent to you immediately.



It is recommended to install protective pads under all legs and support to avoid damage or scratches when placing furniture on a wood floor or orther hard surface, and to limit Indentation and prevent discoloration if placing on carpet.

 $^{\star}$  DO NOT TIGHTEN BOLTS UNTIL COMPLETELY ASSEMBLED

2320F-1/ 2320-1 PARTS LISTS						
NO.	SKETCH	DESCRIPTION	QTY			
А		Headboard	1 PC			

2320F-3/ 2320-3 PARTS LISTS						
NO.	SKETCH	DESCRIPTION	QTY			
В		RSF Side Rail	1 PC			
С		LSF Side Rail	1 PC			
D		Footboard	1 PC			
E	€	Slat Support Leg	5 PCS			
F		Slat Roll	1 ROLL / 13 PCS			

HARDWARE LISTS							
NO.	SKETCH	DESCRIPTION	SIZE -DIMENSION	QTY			
1		Full - Thread Bolt	Ø5/16" x 2-3/16"	8 PCS			
2	(e)	Curve Washer	Ø5/16" x 1-3/16"	8 PCS			
3		Hex Nut	Ø5/16"	8 PCS			
4	<b>*</b>	Screw	#4 x 1-3/16"	26 PCS			
5		Open Wrench		1 PC			
6	<b>=</b>	Screwdriver	Not Provided				

<sup>\*</sup> ABOVE HARDWARE ARE PACKED IN 2320-3/ 2320F-3 FOR ASSEMBLY

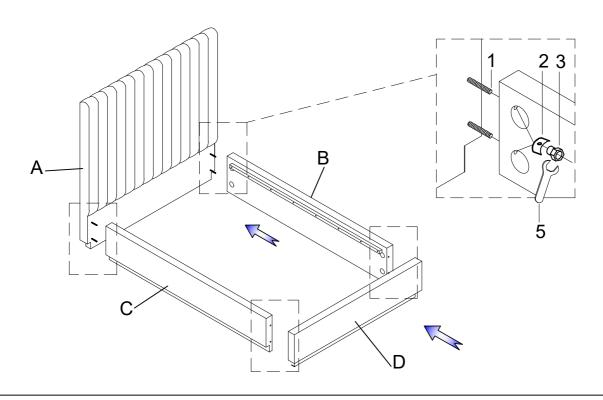


ITEM NO.: 2320F-1 Full Headboard

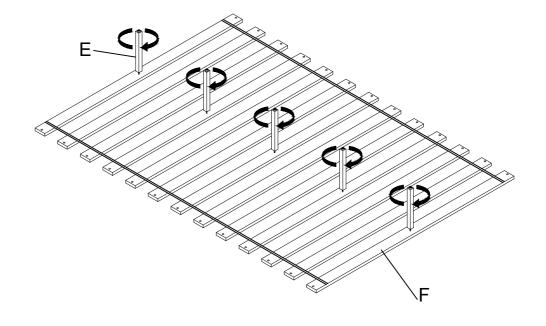
2320-1 Queen Headboard

2320F-3 Full Footboard with Rails & Slats 2320-3 Queen Footboard with Rails & Slats

STEP 1:



STEP 2:



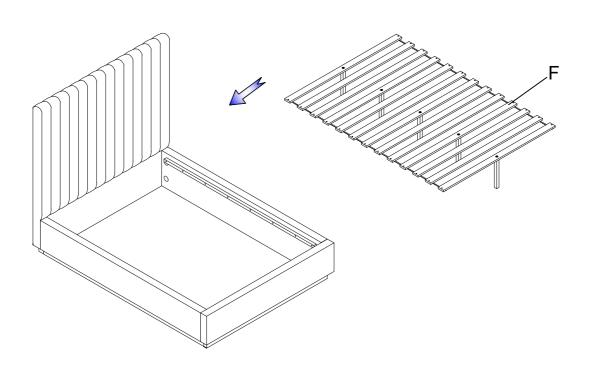


ITEM NO.: 2320F-1 Full Headboard

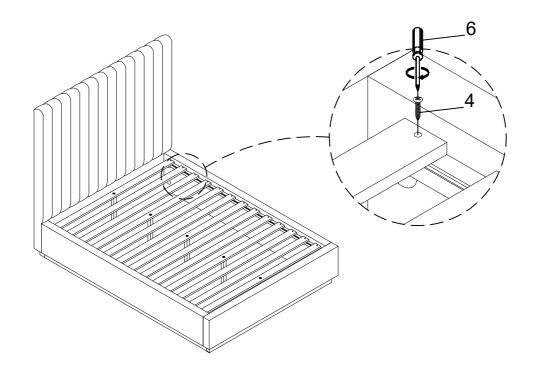
2320-1 Queen Headboard

2320F-3 Full Footboard with Rails & Slats 2320-3 Queen Footboard with Rails & Slats





STEP 4:





ITEM NO.: 2320F-1 Full Headboard

2320-1 Queen Headboard

2320F-3 Full Footboard with Rails & Slats 2320-3 Queen Footboard with Rails & Slats

#### **COMPLETED**

